



Five Steps to Getting Started with Broward County Public Schools Distance Learning


Below is a list of things you and your child should do to begin distance learning starting the week of March 30th

1. How do I get to school?

Go to sso.browardschools.com.

2. How do I enter school?

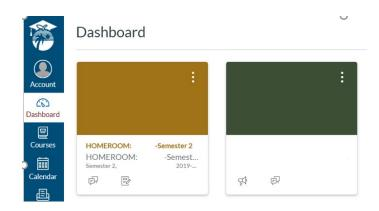
Sign in with your student number and password/PIN to get to your personalized Clever Launchpad. Each student's dashboard is different depending on grade level. Below is a sample of one. For young and complex learners, parents/guardians should log in with the student information.



3. How do I get to class?

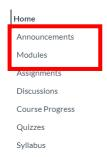
Click on the Canvas image outlined in red above.

4. How do I enter class?



Use the "Courses" button on the left blue navigation bar to access your courses. Or you can click on the Canvas Tile to bring you into your Canvas course.

5. How do I interact with my teacher(s)?



Read any of your teacher's announcements at the top of the homepage of your course and then look for your assignments below. If your teacher has designed your work in Modules, click on the Modules link on the left side of your course navigation to begin seeing your units of study.

Your teacher may be providing live video conferencing, prerecorded videos, and Canvas messages. Each teacher will provide specific directions on how they will communicate with you and your child.

If you or your child has not been contacted by your teacher(s) within 48-hours with information about how your child will be receiving instruction please contact the teacher or the school's administration.

While your child engages in remote learning they may not be on the computer all day. Students need to log in every day to receive their assignments and instructions from their teacher(s). Some of the assignments can and will be done online, however, some assignments will be completed offline and then uploaded to their Canvas course for grading. Students may be asked to join a live webinar or watch an online video to receive the instruction they need. These webinars and videos will vary in length. As always, please try to provide your child with as much support as possible to help them be successful in their school work. Please feel free to email your child's teacher(s) with any questions or concerns about distance learning.